## REFERENCE GUIDE: NATIONAL POLICE CHECK APPLICATION - BY INVITATION







Welcome to the National Police Check Application Reference Guide, prepared for individuals who have received an invitation to complete a National Police Check. This process is designed to be convenient, quick, and secure. Follow the steps below to complete your application.

## 1 EMAIL LINK

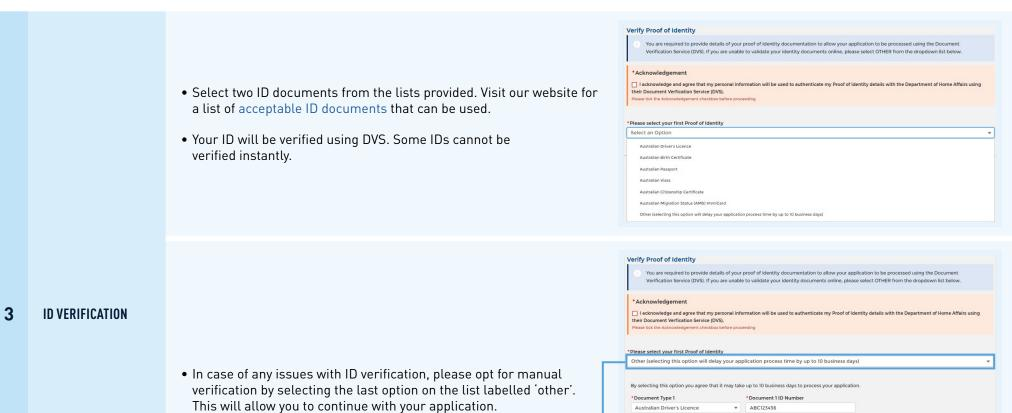
- Check your email for a link to the online application form.
- Click on the provided link to begin the application process.



## 2 PERSONAL INFORMATION

- Enter your full legal name, date of birth, and indicate whether you're a resident of NSW.
- The name you provide in this section **must be identical** to the name that appears on the ID documents you will be using to verify your identity. You won't be able to change this later.

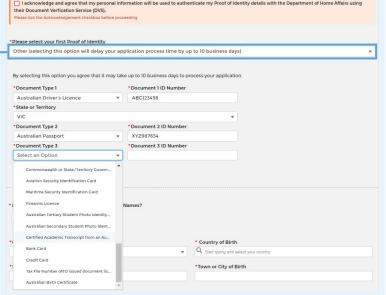
Your name as provided by #Live Demo Showcase is Casper Firendly Chost.	
The name provided below will appear on your National Police Check Certificate and must match the name contained in your Proof of Identity document.	
*First Name (Given Name)	Middle Name
*Last Name (Family Name)	
Confirm no Last Name (Family Name)	
*Date of Birth	
DD/MM/YYYY ##	
Are you a resident of New South Wales? Yes No	



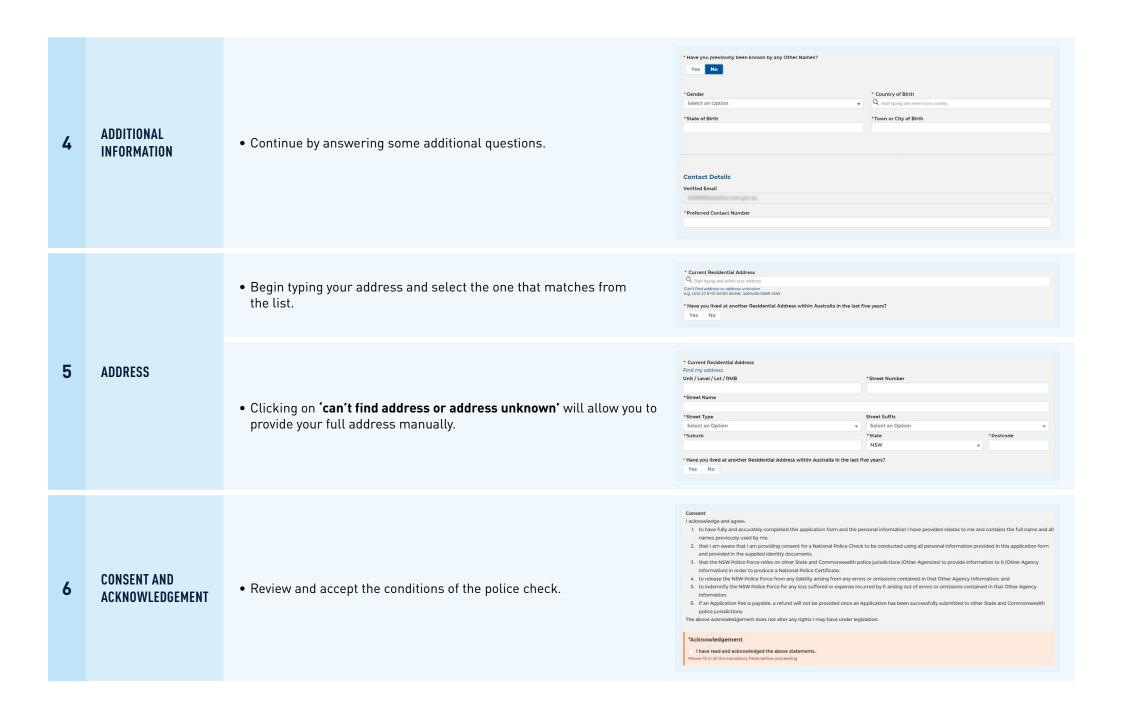
• A third ID document will be needed if manual verification is required.

\*Please select your first Proof of Identity

Other (selecting this option will delay your application process time by up to 10 business days)



Reference Guide: NPC Application - by Invitation



Reference Guide: NPC Application - by Invitation

## By continuing you acknowledge that the form has been completed • Confirm the information you're about to submit is accurate and final. with the correct details. If you need to edit the form, then please click on cancel. You will no longer be able to make any changes if you • Clicking continue will encrypt your data and prepare it for submission. continue. 7 SUBMISSION Do you want to continue? • Once you proceed, you won't have the ability to make any changes or restart your application using the same link in your invitation. Continue Cancel I have read and acknowledged the above statement You have selected a digital certificate for Name and Date of Birth Check. The total amount payable is \$ Credit Card/Debit Card • If payment is required, complete the Mastercard / Visa **PAYMENT** payment process. 8 (IF APPLICABLE) VISA • If no payment is needed, you'll land on the confirmation screen. Your National Police Check application has been successfully submitted. • Your application is complete. 9 CONFIRMATION • Note your application number for future reference. An email confirmation has been sent to your nominated email address. Please keep this email for future reference We are dedicated to processing your application promptly

Most results are ready within one hour after an application is received where no manual verification is required. However, you should allow up to 10 business days for the NPC to be completed.

Your national police check certificate will be issued through the NSW Police Force and provided to your employer, agency or business that sent you the invitation to complete your police check. You will only receive a copy from the NSW Police Force if you've paid for the certificate in step 8.

The authenticity of NSW Police Force issued certificates can be verified online at any time.

For any questions or assistance, contact our support team on 02 8835 7888 (7:30am to 4:30pm, Monday – Friday excluding public holidays) or via email at CRRO@police.nsw.gov.au